KS1 SATS information meeting for parents

Mrs Sandra Solanki Tuesday 31st January 2023



Aims of the session:

- Understand what the SATS are
- · Have a look at some sample questions
- Consider how teachers assess the results
- To know about age related expectations
- · What parents can do to help their child



What are SATS?

At the end of Year 2, children in England sit national tests in the following subjects, the results are used to measure the school's performance.

English: Reading Papers 1 and 2

English: Spelling and grammar and punctuation

Maths: Arithmetic and Reasoning

Teachers will also assess the pupils' Writing and Science, but the children do not sit any tests for these.



How do they sit the tests?

The pupils are being well prepared.

Class teachers regularly assess pupil understanding and plan for areas to be reviewed.

Pupils have had some tests already to help to familiarise them with the papers and the types of questions they may be asked.

The pupils see these as part of their normal classroom activities

We change the organisation of the day slightly when these assessments take place



Reading Paper

Paper 1: Reading book with questions and answers combined with space for the pupils to answer

Paper 2: Separate Reading booklet and an answer booklet with the questions.

Each paper's total is added and combined for the overall total.



On Tuesday, Molly was racing in the garden when her

mother said, "Molly, tidy up!"

But she was too busy hopping around her race track. Then Molly went for tea, and she still hadn't tidled up.


When she came back, her race track had disappeared.
"Something with a lot of arms is tidying up," thought Molly.



	g on Tuesday?
Molly thought that son in the garden.	nething with many arms had been
Why?	
Her race track had bee	20
Her race track had bee Tick one .	en
	dropped.

Reading Paper 1 Example





Reading Paper 2 Example

Qu	estions 7-15	are about The Fox and the Boastful Brave (pages 6–8)	
7		(page 6) time, he heard someone singing. Fox dashed off the nd hid behind a bush.	
	Find and co	one word that shows that Fox moved quickly.	1 mark
8	What did Fo	(page 6) ox think was coming over the hill?	
	a horse	a man	
	a bird	a fish	O 1 mark

PRESTON MANOR

Spelling Paper 1 Example-

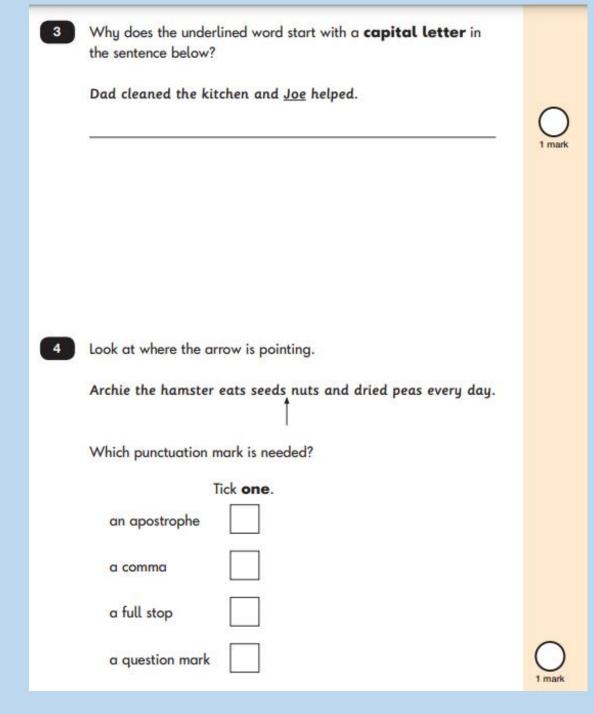
Spelling test of 20 words in dictated sentences

	Spelling	
P.	The covered the branches.	
1.	Remember to your hands before cooking.	0
2.	I ride my to school.	0
3.	The Moon looks as it is so far away.	0
4.	My sister is learning to	0
5.	Jo is playing in the	0
6.	The dentist told me to open my	0
7.	Where is the?	0
8.	The hamster's needs cleaning.	0
9.	Dan is on his project.	0
10.	My older brother our fence.	\bigcirc



Paper 2 Example

Grammar and Punctuation questions





Maths Papers

Paper 1: Arithmetic-Calculation methods

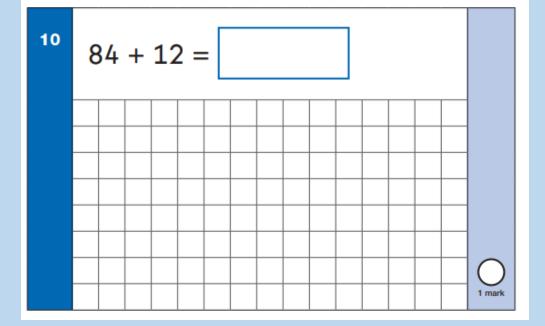
Paper 2: Reasoning, problem solving and mathematical fluency

Each paper's total is added and combined for the overall total.



9





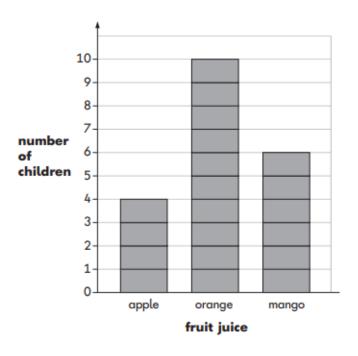
Maths Paper 1 Example



10

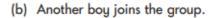
20 children choose their favourite fruit juice.

The chart shows the results.



(a) How many **more** children choose orange than apple?





He chooses mango juice.

Add this information to the chart.





Maths Paper 2 Example



Teacher Assessment at the end of KS1

KS1 SATS are one part of the evidence towards the whole teacher assessment The tests are marked in school and an overall grading is based on the year's learning SATS results are reported to the Local Authority Moderation takes place to ensure consistency of the judgments made across the borough



Teacher Assessment at the end of KS1

Working below the expected standard: Not working within the Year 2 curriculum

Working towards the expected standard: Some of the learning is within Year 2 curriculum

Working at the expected standard: All of the learning is within the Year 2 curriculum

Working at greater depth: Very secure in the Year 2 curriculum



How can parents help?

Attendance and punctuality: Please bring your child to school on time, well-rested and ready for their learning.

Help your child with reading: Hear them read soon after picking them up from school. Discuss what they are reading and ask questions about the text, including the meaning of words. Please read to your child, even if they read fluently. They love to hear you read!

Help your child with writing: Write shopping lists together and cards for others, invitations to parties. Support them with spelling and do word puzzles, word searches and crosswords.

Help your child with Maths: Have fun weighing ingredients on scales to make cakes, plan your weekend days together with specific times-this will help with telling the time. Save a few items from your weekly shop for your child to pay the cashier in cash, rather than a card. Can they work out the change from £5, with your help?



Thank you for listening Any questions?

Mrs Sandra Solanki Tuesday 31st January 2023

